



RESIDUAL WEED CONTROL WITH FLEXIBILITY



Overview

Valor is a highly flexible Group 14 herbicide from Sumitomo Chemical Australia with a range of new uses making it suitable for Southern cropping zones including pre-emergence weed control prior to planting winter crops and lucerne, as well as for fallow, fence line and irrigation channel maintenance.

These new uses are in addition to a wide range of already established practices prior to summer crops, sugarcane and as a knockdown spike.

Valor has several unique attributes making it one of the most versatile compounds in this group.

- Contains flumioxazin 500 g/kg as a WG (Wettable Granule).
- PPO Group 14 mode of action with zero resistance recorded in Australia to date.
- New fallow establishment and pre-sowing residual registrations prior to winter crops and lucerne.
- Rapid burndown and excellent activity as a knockdown spike.
- Robust long-term residual control of weeds on fence lines and channel banks.
- Strength against difficult to control weeds
- Compatible with a wide range of knockdown and pre-emergent herbicides.



MODE OF ACTION AND CHEMICAL PROPERTIES

Parameter	Flumioxazin			
Concentration	500 g/kg			
Herbicide Mode of Action group	14			
MoA	Inhibitor of protoporphyrinogen oxidase (PPOs)			
Uptake pathway	Foliar and epicotyl			
Systemic activity	None			
Speed of action	Rapid			
Soil degradation	DT ₅₀ : 17 to 21 days			
Volatility	Non-volatile			
UV stability	Very stable			
Soil mobility	Koc = 889 (slightly mobile)			
Mammalian toxicity	Oral LD ₅₀ (mg kg-1) = >5000 (low risk)			

How does Valor work?

FOLIAR UPTAKE

Valor has excellent burndown ability on emerged weeds. Weeds exposed to the herbicide die because of disruption to plant cell membranes and the subsequent leakage of cell content. The herbicidal effect expresses rapidly as browning of the leaves or bleaching as it is sometimes referred to.

Affected leaves turn yellow soon after application, followed by desiccation, necrosis and browning. Sunlight is vital to initiate symptoms and instrumental to herbicidal efficacy because of its role in the formation of the chemical agent responsible for the cell wall disruption. At spike rates, the efficacy of Valor will generally be enhanced by increases in light intensity.



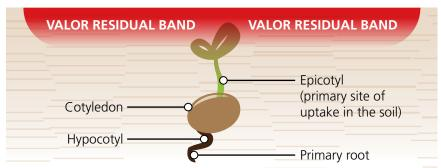


Glyphosate 450 at 1 L/ha on marshmallow 15 DAA (left). Valor 30 g/ha + Glyphosate 450 at 1 L/ha + Hasten 0.5% 15 DAA (right). Photos show that more comprehensive burndown is achieved with Valor after 15 days, especially on Marshmallow.

RESIDUAL UPTAKE

Residual control occurs as the weeds begin to germinate and Valor is taken up by the epicotyl, where it accumulates. Symptoms then occur as soon as the shoot breaks through the soil surface and is exposed to sunlight. With higher residual rates being used with a knockdown, emerged weeds can sometimes suffer antagonism under high light intensity. Germinating weeds will normally not be seen as sunlight filters into the top layer of soil activating the herbicide and killing weeds before they emerge.







Valor Uses in Southern Cropping Zones

Crop Situation	Use-timing	Rate per ha	Weeds	Comments
Fallow	Fallow commencement (residual weed control)	210 g - 280 g	Residual and burndown control of a range of weeds. See weeds table or label.	Ideally applied following crop harvest when commencing fallow period.
Pre-plant burndown spike	Prior to sowing a range of winter and summer crops	30 g	For increased speed of brownout and improved final control of a range of weeds. See weeds table or label.	Apply as a spike with non-selective herbicides.
Wheat# and Lentils		120 g	Residual suppression of a range of weeds. See weeds table or label.	Control emerged weeds with a knockdown herbicide
Wheat#	IBS (Incorporated By Sowing)	120 g + 2 L Triflur* X + 3.2 L Avadex* Xtra	Residual control and suppression of a range of weeds. See weeds table or label.	before applying Valor. Sowing (IBS) should occur within 7 days of application.
Faba beans, Chickpeas and Field peas		180 g	Residual suppression of a range of weeds. See weeds table or label.	Residual control may be reduced unless 25mm of rain occurs within 3 weeks following sowing.
Lucerne (at least 12 months old)	Use after heavy grazing, cutting or application of Paraquat or Paraquat/Diquat for winter cleaning	280 g	Residual control and suppression of a range of weeds. See weeds table or label.	Only apply to pure lucerne stands. Do not apply to lucerne with greater than 15cm of growth.

Read label for full details. #Except Durum varieties *Registered Trademark

Residual Weed Control

Valor is now registered for pre-emergence residual weed control in winter crops and lucerne, including wheat (excluding durum varieties), faba beans, chickpeas, field peas and lentils. In these situations Valor allows:

- Short plant-back intervals prior to other winter and summer crops with minimal rainfall requirements.
- Flexibility to alter cropping plans when opportunities or contingencies require it.
- Control and suppression of a range of key grass and

broadleaf weeds

- Use more than once in a season if minimum plantback and rainfall requirements are observed.
- Valor is an outstanding resistance management tool for winter cropping systems where resistance is present to other herbicide groups. No known resistance has been identified to Valor in Australia.
- New registration for fallow commencement, providing long lasting residual weed control postharvest.



Valor has a high level of crop safety in Faba beans and provides excellent residual weed control when applied and incorporated at sowing.

RULES OF THUMB FOR RESIDUAL APPLICATION

- 1. Do not apply to excessively cloddy ground to avoid shadowing.
- 2. Control may be reduced unless 25 mm rainfall occurs in the 3 weeks following sowing.
- 3. Do not apply if weed cover is in excess of 20%. Remove weeds prior with a non-selective herbicide if necessary.
- 4. Use a minimum of 80L per ha of water when spraying. Use more water when heavy trash or stubble cover is present.
- 5. Prolonged wet weather following application and sowing can heighten the chance of negative crop effects.

INCORPORATION BY SOWING (IBS)

- 1. Whilst Valor has a very high safety margin with crops like faba beans, others like wheat, and lentils have a lower tolerance and can show side effects from the herbicide if adequate separation does not occur. The best way to ensure suitable separation between the emerging crop and Valor is to utilise the Incorporation By Sowing (IBS) method.
- 2. Use only with knife/blade points and press wheels. Sow at speeds slow enough to ensure treated soil is not thrown into adjacent furrows excessively.
- 3. Use high seed sowing rates and good fertiliser levels to encourage vigorous crops and thereby assist with weed control.
- 4. Sow seed below the treated soil band; in wheat crops 3 cm below.
- 5. Dry weather following application may reduce effectiveness.
- 6. Avoid sowing and treating if heavy rain is forecast, crop damage can occur when heavy rainfall occurs soon after application.
- 7. DO NOT use on lighter soil types (sand) as shorter periods of residual control and unacceptable risks to crop safety may occur.
- 8. Avoid soils which are non-wetting or are likely to become clumpy or cloddy during sowing as they will reduce activity.
- 9. Heavy stubble coverage can reduce ability of Valor to contact the soil and can reduce activity.



Photo: Typical knife point and press wheel setup that is ideal for incorporating Valor when sowing winter crops.



Pre-Plant Knockdown Spike

One of Valor's key strengths is as a spike for glyphosate and paraquat-based herbicides – for the control or burndown of unwanted weeds before planting a range of winter broadacre and summer row crops. It can be used immediately prior to sowing wheat, oats and barley, chickpeas, faba beans, field peas, lentils, lupins and a range of summer crops.

- Valor offers consistent control of a wide variety of broadleaf weeds, as well as certain grasses.
- Valor has good burndown activity against a number of problem weeds including Wild radish (*Raphanus raphanistrum*), Marshmallow (*Malva parviflora*) and Wireweed (*Polygonum aviculare*).
- Valor assists in seed bed preparation through rapid removal of existing weeds when mixed with a non-selective herbicide prior to sowing.

SUMMARY OF PRE-PLANT SPIKE USES

Rate	Use-timing	Crops		Weeds
Valor 30g/ha plus glyphosate or paraquat or paraquat/diquat mixture Plus Hasten* spray oil	Pre-plant burndown "spike"	Winter Wheat Barley Oats Chickpeas Faba beans Field peas Lentils Lupins	Summer Cotton Sorghum Maize Soybeans Peanuts Mungbeans Navy beans Pigeon pea Sunflower	2 – 6 leaf weeds Refer to weeds-controlled table in this guide or product label.

^{*}Registered Trademark

PLANT BACK RESTRICTIONS FROM SPIKE RATE APPLICATION

At the 30 gram burndown rate, Valor has limited soil residual activity and, with the exception of canola, there are no plant-back limitations for most rotation crops in Southern cropping regions. Refer to table of minimum recropping intervals in this guide.

RULES OF THUMB FOR KNOCKDOWN SPIKE

- 1. Apply in 100 L water per ha.
- 2. Always use Hasten spray oil.
- 3. Use flat fan nozzles.
 - Air induction nozzles can give poor coverage when oil is used.
- 4. Target appropriately sized weeds.
 - Targeting young/small weeds gives best results.
 - Check roots (avoid older established plants).
- 5. Use correct rate of mixing partner.

Fallow commencement

An ideal time to apply Valor at residual rates is after harvest and at the commencement of a fallow period where weed control of 2-3 months can be achieved, while still providing the flexibility for planting a range of crops and pastures including wheat, barley, triticale, oats, faba beans, field peas, chickpeas, lupins and lentils the following autumn.

Note: Canola is one of the only exceptions to Valor's short plant-back periods, requiring a 9 month re-cropping interval when used at residual rates. This means applying Valor immediately following canola harvest is the ideal use situation as it is very unlikely canola will be sown in that field again the following autumn. As most cropping programs are carefully planned well in advance, Valor can also be used with confidence following other winter crops where canola is not planned to be grown the following season.

VALOR USED AT RESIDUAL RATES IN FALLOW REDUCES THE NEED FOR MULTIPLE SUMMER KNOCKDOWN APPLICATIONS

Even one application of glyphosate alone costs approximately \$25-30/ha when application costs are included, and once tank-mix partners such as 2,4-D amine, 2,4-D ester or fluroxypyr are added, the applied cost can total well over \$40/ha.

Whilst 210 g/ha of Valor plus glyphosate or paraquat costs around \$50/ha including application, the length of control achieved can remove the need for a second or even a third knockdown application, saving growers valuable time and money.

Reducing applications also removes the need to find multiple safe application windows, meeting buffer zone restrictions and the need to have extra labour on hand on multiple occasions. Valor is also non-volatile and can be used at all times of the year, even in herbicide control zones such as those present over summer in Victoria.

Fence Lines

Valor is a valuable tool for the control of weeds on fence lines and non-crop boundary areas. Fence lines act as a sink for weed seeds, becoming a significant source of in-field weed seed contamination hence practicing good hygiene by using Valor for long term weed control makes excellent sense. With a Group 14 PPO mode of action Valor is also an ideal choice for resistance management on fence lines, helping reduce the pressure on valuable knockdown chemistry and extending their life for in field use.



Valor used at 700 g/ha along fence lines and non-crop boundary areas can provide extended weed control for up to 12 months.



Lucerne

When used at 280 g/ha Valor offers robust long term weed control in established lucerne. Applied in autumn prior to the main germination of winter weeds Valor will provide up to 16 weeks residual weed control, improving dry matter production and feed quality. A short 4-week WHP on grazing lucerne needs to be observed, however.

For best results when applying Valor to established lucerne,

- Apply evenly to predominantly bare earth, before significant ground cover occurs from germinating winter weeds.
- Apply after much of the growth has been removed by grazing or cutting to maximise soil coverage.
- Time the application in front of a moderate rainfall event or irrigation to incorporate and activate the herbicide
- Valor should be applied in a tank mixture with either paraquat or a paraquat/diquat mixture to control weeds that have already emerged.
- Valor should be applied using a minimum of 80 L/ha of water



Applying Valor to established lucerne in autumn before winter weeds germinate will maximise weed control and productivity of your lucerne stand.

Channel Banks & Drainage Ditches

Valor is a safe and highly effective tool for residual weed control and enhanced knockdown in irrigation channel banks and drainage ditches when used at between 560 g/ha and 700 g/ha.

For best results:

- Channels should be empty at time of application
- 15 mm of rain required to fall within 3 weeks after application to incorporate (once this occurs its ok to fill channel and irrigate).
- If the required rain has not fallen in time, then fill channel with water, allow to stand for 24 hrs, drain water off to waste and refill channel for irrigation.
- Remove weeds with a separate knockdown herbicide application prior to applying Valor if weed coverage is greater than 20%.

Note: Valor has minimal uptake via plant roots, therefore there is minimal risk of injury to emerged crops through treated soil from the channel inadvertently moving into the field.





Photos: 155 days after treatment.

Minimum Re-Cropping Intervals (Months)

Cuan	Valor rate g/ha						
Сгор	30	120	180	210-280	560 - 700		
Faba beans, Peanuts, Soybean	0	0	0	0	5		
Chickpeas, Field peas, Pigeon Pea, Maize, Navy beans, Sorghum	0	0	0	1			
Wheat	0	0	1	2			
Vetch	0	1	1	2			
Cotton, Sunflowers, Mungbeans	0			2	8		
Durum Wheat	0	1	1	3			
Barley, Lupins, Oats, Triticale	0	1	2	3			
Lentils	0	0	3	4			
Lucerne (seedling), Medic, Sub Clover	0	3	4	6			
Canola	5	9	9	9	12		

Note: 15 - 25 mm of rainfall required in addition to minimum time-period for all residual rate re-cropping intervals.

Valor for resistance management and control of herbicide tolerant volunteers

For resistance management Valor is a Group 14 herbicide with the PPO mode of action. To date Australia has no recorded cases of resistance to this mode of action making Valor an ideal choice to manage weeds with known resistance to other modes of action.

Canola's high sensitivity to Valor combined with a Group 14 mode of action also makes Valor the perfect choice for control of conventional, IT, TT and glyphosate tolerant canola volunteers.



Valor is an excellent choice for helping control Roundup* Ready canola volunteers

Short withholding period and flexible grazing options

KNOCKDOWN SPIKE RATES

Valor treated cereal and canola stubble can be safely grazed by stock 2 weeks after application when spike rates are used (30 g/ha).

RESIDUAL RATES

When residual rates are used (120-280 g/ha) the following withholding periods should be observed,

Wheat – Harvest withholding not required and 6 weeks grazing withholding.

Lucerne – Harvest withholding not required and 4 weeks for cutting or grazing withholding.

Lentils, Chickpeas, Faba beans, and Field peas – Harvest withholding not required and 12 weeks grazing withholding.

NOTE: To maximise residual weed control, Sumitomo recommend avoiding grazing of Valor treated fields as excessive stock traffic can disrupt the herbicide layer on the soil surface allowing weeds to escape.



^{*}Registered Trademark

Weeds controlled

Valor controls an extensive list of weeds. See table below where weeds are listed by registered use pattern and rate.

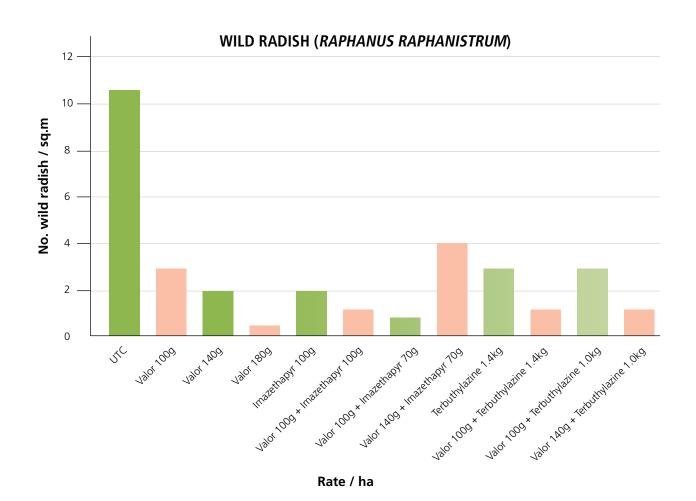
							•	
Weed species	30 g/ha spike	120 g/ha (Wheat and Lentils)#	120 g/ha + 2 L/ha Triflur® X + 3.2 L/ha Avadex® Xtra (Wheat)#	180 g/ha (Faba beans, Chickpeas and Field peas)	210 g/ha - 280 g/ ha (Fallow commence- ment)	280 g/ha (Lucerne)	560 g/ha - 700 g/ha (Channel Banks)	700 g/ha (Fence lines)
Amaranthus spp.	V							
Annual ryegrass (Lolium rigidum)			~			V		<i>V</i>
Annual polymeria (<i>Polymeria pusilla</i>)	~		V A					
Barley grass (Hordeum leporinum)						4.4		
Barnyard grass (Echinocloa colona)					~	✓▲	V	~
Balsam pear (<i>Mormordica charantia</i>) Bellvine (<i>Ipomoea plebeia</i>)							<i>V</i>	
Bifora (Bifora testiculata)	V			VA				
Black bindweed (<i>Fallopia convolvulus</i>)	V	V A		VA				
Black bindweed (<i>Failopia convolvulus</i>) Black pigweed (<i>Trianthema portulacastrum</i>)	~							
Bladder ketmia (<i>Hibiscus trionum</i>)					V			
Bluetop/Billygoat weed (<i>Ageratum houstonianum</i>)					- 1		- 1	
Bromegrass (Bromus diandrus)			✓▲					
Calopo (Calopogonium mucunoides)					4		4	
Caltrop/Yellowvine (<i>Tribulus terrestris & T. micrococcus</i>)	V		V A					~
Canola volunteers (<i>Brassica napus</i>)		V A	V A	VA			-	
Canola volunteers (Brassica riapus) Capeweed (Arctotheca calendula)		VA	✓ ▲	✓ ▲		V A		
Carrot weed (Cotula australis)						V		
Clammy goosefoot (Chenopodium pumilio)						V.A.		~
Common chickweed (Stellaruia media)		V A	V A	VA		V A		
Common chickweed (Stellarula media) Corn gromwell (Buglossoides anvensis)		V A	V					
Com/Peach vine (Ipomoea lonchophylla)	./						./	
Crassula (Crassula sieberiana)		V A	V A	V A				
Crassula (Crassula sieberiaria) Crowsfoot (Eleusine indica)				-	J		V	
Dead nettle (<i>Lamium amplexicaule</i>)	V		✓▲			./		V
Doublegee (Emex australis)	- 1							
Erodium/Storksbill (<i>Erodium cicutarium</i>)								4
False castor oil (<i>Datura stromonium</i>)								•
Fat hen (Chenopodium album)	•					V A		V
Feathertop rhodes grass (<i>Chloris virgata</i>)					V	VA	V	<i>V</i>
Fleabane (Conyza bonariensis)				V A	7	7	7	7
Fumitory (<i>Fumaria</i> spp.)			V			•		
Green summer grass (<i>Brachiaria subguandripara</i>)			•				~	
Heliotrope (Heliotropium europaeum)						V A	•	V
Indian hedge mustard (Sisymbrium orientale)		V A	V A	V A				·
Ipomea spp.	V	· ·		· -	V		V	
Lesser loosestrife (Lythrum hyssopifolia)	•				•		•	~
Liverseed grass (Urochloa panicoides)	V							
Lucerne (seedling only) (Medicago sativa)	~							
Marshmallow (<i>Malva parviflora</i>)	~					V A		V A
Medicago spp.	~					• •		· -
Milk/Sow thistle (Sonchus oleraceus)					~		V	
New Zealand spinach (<i>Tetragonia tetragonioides</i>)		✓▲	V A	V A	•		•	
Milk weed (Euphorbia heterophylla)		· -	· -	· -	V		V	
Noogoora burr (Xanthium occidentale)	~							
Oats (Avena sativa)			V					
Paradoxa grass (<i>Phalaris paradoxa</i>)			•					
Paterson's curse (Echium plantagineum)	V							
Phyllanthus spp.	•				~		~	
Prickly lettuce (<i>Lactuca serriola</i>)		V A	V A	V A				V
Red pigweed (<i>Portulaca oleracea</i>)	V	· -	· · ·	· -	~		~	
Redroot amaranth (Amaranthus retroflexus)	V						V	
Rough poppy (Papaver hydridum)			V	✓▲				
Sand fescue (<i>Vulpia fasciculata</i>)			V					
Seedling lucerne (Medicago sativa)	V							
Shepherd's purse (Capsella bursa-pastoris)	V					V		V
Sicklepod (Cassia obtusifolia)					V		V	
Silver grass (Vulpia bromoides)			V			V		V
Slender celery (Ciclospermum leptophyllum)				✓▲				
Speedwell (<i>Veronica</i> spp.)			V A					
Sowthistle (Sonchus oleraceus)	V	✓▲	VA	✓ ▲		V		
Spurred vetch (<i>Vicia monantha</i>)	V							
Square weed (Spemacoce latiflia)					V		V	
Stinging nettle (<i>Urtica urens</i>)						✓ ▲		V
Subteraneum clover (<i>Trifolium subterraneum</i>)						VA		
Summer grass (<i>Digitaria cilliaris</i>)					V		V	
Sunflower (<i>Helianthus annuus</i>)	V							
Subterranean clover* (<i>Trifolium subterraneum</i>)	V							
Tarvine (Boerhavia dominii)	V							
Three horned bedstraw (Galium tricornatum)		✓ ▲	V A	V A				
Toadrush (Juncus bufonius)		✓▲	VA	VA				V
Turnip weed (Rapistrum rugosum)	V							V
Wild radish (Raphanus raphanistrum)	V	✓▲	✓ ▲	✓ ▲				
Wild rose (Cleome aculeata)					V		V	
Wild oats (Avena spp.)			V					
Winter grass (Poa annua)			V			V		V
Wireweed (Polygonum aviculare)	V	✓▲	V	✓▲				
Yellow burr weed (Amsinckia spp.)			✓ ▲					
, , , , , , , , , , , , , , , , , , , ,								

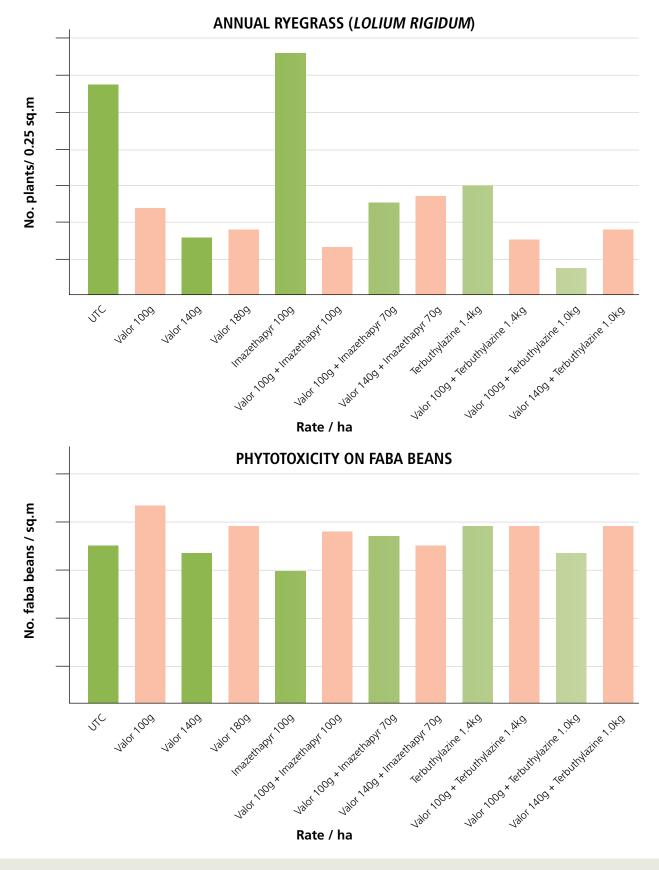
Trial Data

VALOR ON FABA BEANS: HORSHAM, VIC. H13-017

- Standing barley stubble
- Grey sandy loam
- Applied May 2nd
- Germinated 14th May
- Rainfall 14mm Apr, 40mm May, 89mm Jun
- Control of Wild Radish 44DAGerm (27 Jun)





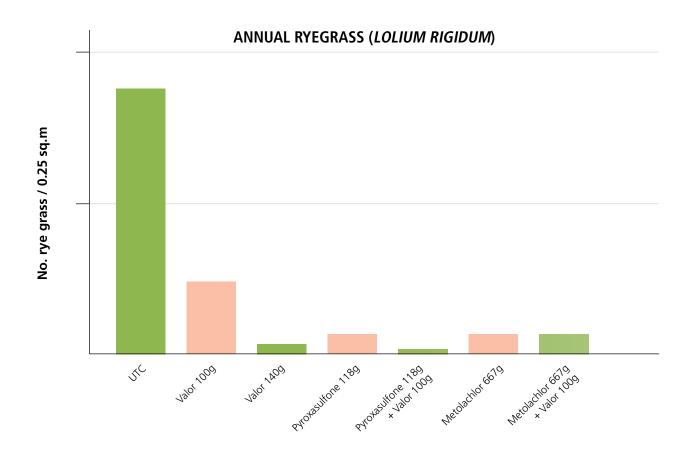


This trial shows Valor at the registered rate of of 180 g/ha in Faba beans offers robust suppression of Wild radish and significantly reduced numbers of Annual ryegrass. Note rates of Valor in the trial below 180g/ha are unregistered rates in Faba beans and were for research purposes only. The trial results also show that Valor has an excellent crop safety profile on Faba beans.

VALOR ON WHEAT: GEELONG, VIC. H13-020B

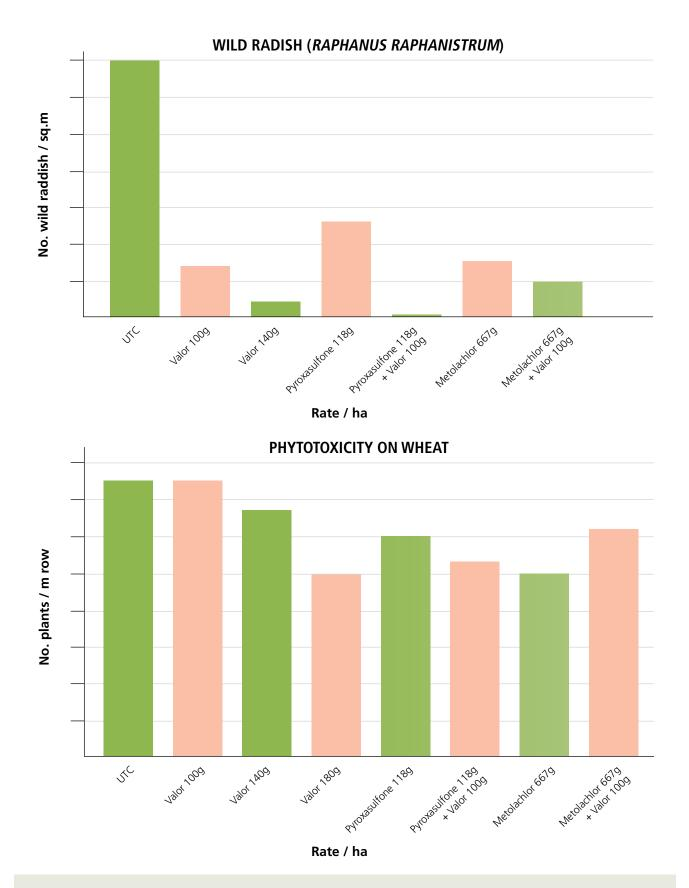
- Standing canola stubble
- Grey sandy loam
- IBS Application 31 May
- Germination 4th Jun
- Rainfall 10mm Apr, 44mm May, 84mm Jun
- Control of Rye Grass 36 DA Germination (10th Jul)





Rate / ha





This wheat trial shows Valor can significantly reduce the numbers of Annual ryegrass and Wild radish in wheat and that rates below 140 g/ha show only minimal crop phytotoxicity. Valor is registered in wheat at a maximum rate of 120 g/ha and other rates shown in these trial results were for research purposes only.

General application guidelines

MIXING AND HANDLING

For ease of use Valor has now been conveniently packed into 350 g water soluble sachets, each in an outer foil envelope. Two carton sizes are available, a 1.75 kg carton (including 5 x 350 g sachets) and a 10.5 kg carton (including 6 x 1.75 kg foil envelopes each with 5 x 350 g sachets).

Simply tear the foil envelope starting from the notch and empty the contents into the spray tank. Avoid contacting the sachet with wet hands.

When pre-mixing chemicals in a separate mixing vessel, concentration and saturation time might limit the number of sachets that can be added to the vessel at a time. Users are advised to add one sachet at a time, while employing strong agitation, to determine the optimal mixing regime.

COMPATIBILITY

Valor is a highly compatible formulation with no known incompatibilities. The herbicides and adjuvants listed below have been tested and proven as physically and biologically compatible with Valor. Brand names are used, as alternative products containing the same actives, whilst likely to be compatible, were not tested.

Amicide® 500	LI-700®
Amicide® Advance 700	Nuquat [®]
Avadex®	Revolver™
Atrazine 900WG	Roundup CT
Balance®	Roundup UltraMAX
Basta [®]	Roundup Ready Herbicide
Boxer Gold®	with Plantshield
BS 1000	Sencor®
Diuron 900DF	Sequence [®]
Dual® Gold	Simazine 900WG
Du-Wett®	Spinnaker® 700WG
Factor® WG	Sprayseed [®]
Flame®	Stomp [®]
Gramoxone®	Stomp Xtra
Hasten	Terbyne® Xtreme
Janitor® 700WG	Triflur® X
Kwickin®	Uptake®
Kyte [™] 700 WG	Weedmaster® Duo

DECONTAMINATING SPRAY EQUIPMENT

Equipment with Valor residue remaining in the system may result in crop injury to the subsequently treated crop.

Spray equipment, including mixing vessels and nurse tanks, must be cleaned following Valor application. After Valor is applied, it is important to follow the decontamination steps as outlined on the Valor label.



To enhance removal of Valor from the spray system, add a tank cleaner such as All Clear™ DS or Kleenup™ Granular in place of ammonia. Follow the instructions on the product label for these products. All-Clear DS has very detailed instructions on how to achieve effective decontamination. They can be viewed on the AgNova website here:

http://www.agnova.com.au/content/custom/ products/downloads/All-Clearflowchart-AgNote.pdf

RE-ENTRY

Do not enter treated areas until the spray has dried, unless wearing suitable protective clothing.

Refer to the registered product label for details.

CHANNEL BANKS AND DRAINAGE DITCH APPLICATION

For application to channel banks and drainage ditches follow the general application guidelines above although make sure channels are completely empty of water at time of application.

RAINFAST

Valor is rainfast after one hour but when using for enhanced knockdown follow the recommendations of the partner herbicide.

AERIAL APPLICATION

Do not apply by air.



Rules of thumb when applying Valor

Knockdown spike

- 1. Apply in 100 L water per ha.
- 2. Always use Hasten spray oil.
- 3. Use flat fan nozzles.
 - Air induction nozzles can give poor coverage when oil is used.
- 4. Target appropriate sized weeds.
 - Targeting young/small weeds gives best results.
 - Check roots (avoid older established plants).
- 5. Use correct rate of mixing partner.

Residual application

- 1. Valor needs 25 mm of rainfall in the 3 weeks following sowing to incorporate and activate.
- 2. Avoid excessively cloddy soil or high trash cover.
- 3. Remove emerged weeds prior with a non-selective herbicide if coverage is greater than 20%.
- 4. Use a minimum of 80 L per ha of water.
 Use more when heavy trash or stubble cover is present.
- 5. Prolonged wet weather following application and sowing can heighten the chance of negative crop effects.



For further information on Sumitomo Valor 500WG Herbicide, please contact:

Patrick Press (Central & SE QLD)	0417 085 160
Andrew Franklin (FNQ)	0408 063 371
Phil Glover (Central & Coastal NSW)	0418 668 586
Charles McClintock (S NSW)	0429 004 290
Ardina Jackson (NW NSW)	0477 967 509
Imre Toth (WA)	0429 105 381
Frank Galluccio (NW VIC & Riverina)	0418 502 466
Jack Bartels (Eastern VIC & TAS)	0488 036 313
Matthew Hincks (SA)	0409 807 301
OR our Sydney office:	(02) 8752 9000



Scan here to see more information about Valor 500WG Herbicide



www.sumitomo-chem.com.au

ABN 21 081 096 255

Level 5, 51 Rawson Street EPPING NSW 2121

TEL: (02) 8752 9000 FAX: (02) 8752 9099

Walor is the registered trademark of Sumitomo Chemical Company, Japan. LI-700 is the registered trademark of United Agri Products. Du-Wett is the registered trademark of Elliott Chemicals Limited. Roundup Ready, Roundup Ready PLUS and Roundup Ready FLEX are registered trademarks of the Bayer Group. Gramoxone, Dual Gold, Boxer Gold, Logran B-Power, Sequence and Spray. Seed are the registered trademarks of a Syngenta Group Company. Hammer is the registered trademark of FMC Corporation. Spinnaker and Stomp are registered trademarks of BASF. Basta, Sencor and Balance are registered trademarks of Bayer. Flame is a registered trademark of Crop Care Australasia Pty Ltd.

Amicide, Avadex, Factor, Triflur X, Nuquat, Revolver, Kyte and Estercide are registered trademarks or trademarks of

Nufarm Australia Limited.

M Kwickin is the trademark of Gullf Ag Pty Ltd.
Hasten is the trademark of Victorian Chemicals.
Goal and Uptake are the trademarks of Dow AgroSciences LLC.
Kleenup Granular is a trademark of SST Australia.
Pro-Kleen Granular is the trademark of Grevillia Ag.
All Clear is a trademark of AgNova Technologies.

Terbyne is a registered trademark of Sipcam Pacific Australia Pty Ltd.